
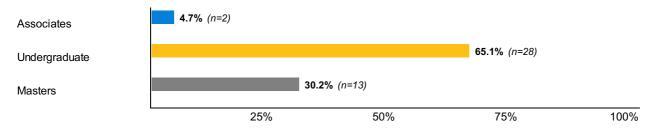




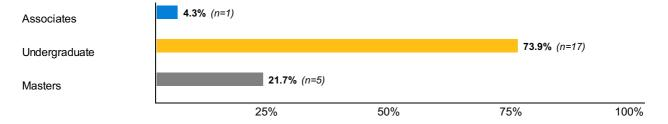
#### Response Rate Summary



#### **Population By Degree Level**



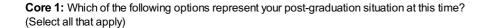
#### **Respondents By Degree Level**



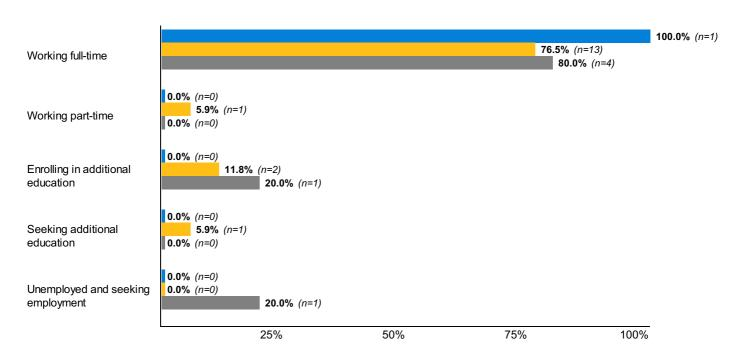




#### **General Outcomes**











#### **General Outcomes**

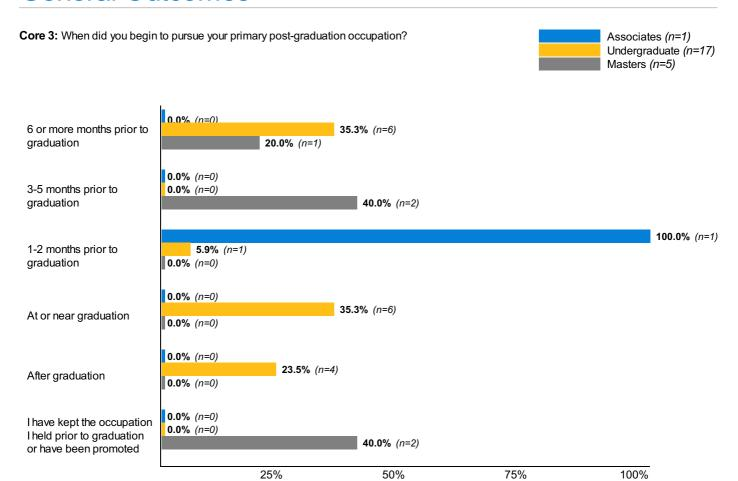
Core 2: Which of the options above would you identify as your primary status post-graduation?

	Associates n=1	<b>Undergraduate</b> n=17	<b>Masters</b> n=5
Working full-time	<b>100.0%</b> (n=1)	<b>76.5%</b> (n=13)	<b>80.0%</b> (n=4)
Working part-time	<b>0.0%</b> (n=0)	<b>5.9%</b> (n=1)	<b>0.0%</b> (n=0)
Enrolling in additional education	<b>0.0%</b> (n=0)	<b>11.8%</b> (n=2)	<b>0.0%</b> (n=0)
Seeking additional education	<b>0.0%</b> (n=0)	<b>5.9%</b> (n=1)	<b>0.0%</b> (n=0)
Unemployed and seeking employment	<b>0.0%</b> (n=0)	<b>0.0%</b> (n=0)	<b>20.0</b> % (n=1)





#### **General Outcomes**

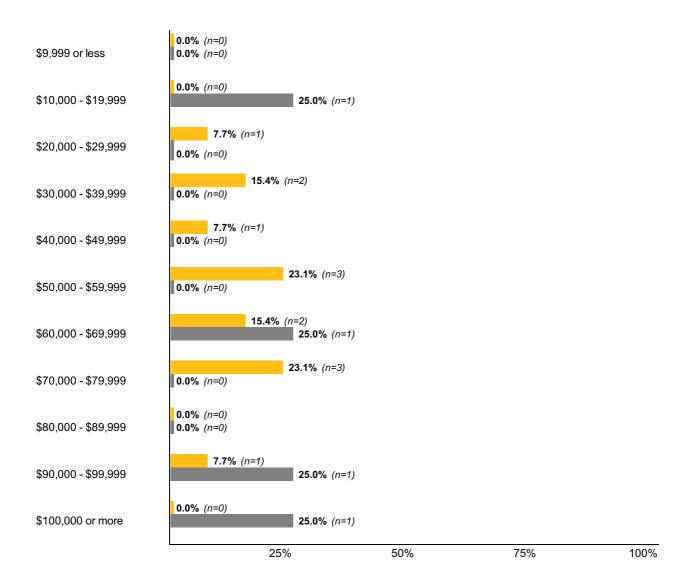






Core 5: Please enter your expected total annual income, and if applicable, guaranteed bonus(es) below.





Overall median income: \$64,000

Median income for Associates students: \$0

Median income for *Undergraduate* students: \$58,000

Median income for Masters students: \$81,000

To protect respondent confidentiality, median incomes have been rounded to the nearest \$500 interval.





Core 6: Which of the following best describes your occupation?

	Associates n=1	<b>Undergraduate</b> <i>n</i> =13	Masters n=4
Employed by an organization	<b>100.0%</b> (n=1)	<b>92.3%</b> (n=12)	<b>75.0%</b> (n=3)
Employed in a temporary / contract work assignment	<b>0.0%</b> (n=0)	<b>7.7%</b> (n=1)	<b>0.0%</b> (n=0)
Employed in a fellowship, post-doctoral residency, or other postdoctoral appointment	<b>0.0%</b> (n=0)	<b>0.0%</b> (n=0)	<b>25.0%</b> (n=1)





Core 7: Do you/will you hold more than one paid position?

	Associates	Undergraduate	Masters
	n=1	n=13	n=4
No	<b>100.0%</b> (n=1)	<b>100.0%</b> (n=13)	<b>100.0%</b> (n=4)





### Occupation: Industry

**Core 9 & Core 13:** Which of the following best describes the industry and job function of the occupation you do/will hold?

	Associates n=1	Undergraduate n=13	<b>Masters</b> n=4
Mining & Metals	<b>0.0%</b> (n=0)	<b>23.1%</b> (n=3)	<b>25.0%</b> (n=1)
Construction	<b>0.0%</b> (n=0)	<b>15.4%</b> (n=2)	<b>25.0%</b> (n=1)
Government / Public Administration	<b>0.0%</b> (n=0)	<b>15.4%</b> (n=2)	<b>0.0%</b> (n=0)
Consulting	<b>0.0%</b> (n=0)	7.7% (n=1)	<b>25.0%</b> (n=1)
Information Technology	<b>100.0%</b> (n=1)	7.7% (n=1)	<b>0.0%</b> (n=0)
Sciences	<b>0.0%</b> (n=0)	<b>0.0%</b> (n=0)	<b>25.0%</b> (n=1)
Transportation	<b>0.0%</b> (n=0)	7.7% (n=1)	<b>0.0%</b> (n=0)
Healthcare / Health Services	<b>0.0%</b> (n=0)	<b>7.7%</b> (n=1)	<b>0.0%</b> (n=0)
Other / Unspecified	<b>0.0%</b> (n=0)	<b>7.7%</b> (n=1)	<b>0.0%</b> (n=0)
Engineering	<b>0.0%</b> (n=0)	<b>7.7%</b> (n=1)	<b>0.0%</b> (n=0)





### Occupation: Job Function

**Core 9 & Core 13:** Which of the following best describes the industry and job function of the occupation you do/will hold?

	Associates n=1	Undergraduate n=13	<b>Masters</b> n=4
Other	<b>0.0%</b> (n=0)	<b>30.8%</b> (n=4)	<b>25.0%</b> (n=1)
Engineering	<b>100.0%</b> (n=1)	<b>23.1%</b> (n=3)	<b>0.0%</b> (n=0)
Project Management	<b>0.0%</b> (n=0)	<b>7.7%</b> (n=1)	<b>25.0%</b> (n=1)
Administration	<b>0.0%</b> (n=0)	<b>7.7%</b> (n=1)	<b>0.0%</b> (n=0)
Research	<b>0.0%</b> (n=0)	<b>0.0%</b> (n=0)	<b>25.0%</b> (n=1)
Risk Management / Assessment	<b>0.0%</b> (n=0)	<b>0.0%</b> (n=0)	<b>25.0%</b> (n=1)
Administrative / Support Services	<b>0.0%</b> (n=0)	7.7% (n=1)	<b>0.0%</b> (n=0)
Finance	<b>0.0%</b> (n=0)	<b>7.7%</b> (n=1)	<b>0.0%</b> (n=0)
Education & Training	<b>0.0%</b> (n=0)	<b>7.7%</b> (n=1)	<b>0.0%</b> (n=0)
Management / Logistics	<b>0.0%</b> (n=0)	<b>7.7%</b> (n=1)	<b>0.0%</b> (n=0)





Core 10 & Core 14: Please enter the location of your occupation.

	Associates n=1	<b>Undergraduate</b> n=13	<b>Masters</b> n=4
MT	100.0% (n=1)	<b>53.8%</b> (n=7)	<b>25.0%</b> (n=1)
NV	<b>0.0%</b> (n=0)	<b>15.4%</b> (n=2)	<b>0.0%</b> (n=0)
ID	<b>0.0%</b> (n=0)	<b>7.7%</b> (n=1)	<b>0.0%</b> (n=0)
SC	<b>0.0%</b> (n=0)	<b>0.0%</b> (n=0)	<b>25.0</b> % (n=1)
TX	<b>0.0%</b> (n=0)	<b>0.0%</b> (n=0)	<b>25.0%</b> (n=1)
SD	<b>0.0%</b> (n=0)	7.7% (n=1)	<b>0.0%</b> (n=0)
ОК	<b>0.0%</b> (n=0)	<b>7.7%</b> (n=1)	<b>0.0%</b> (n=0)
CA	<b>0.0%</b> (n=0)	7.7% (n=1)	<b>0.0%</b> (n=0)
PA	<b>0.0%</b> (n=0)	<b>0.0%</b> (n=0)	<b>25.0</b> % (n=1)





**Core 15:** Which of these best describes your primary reason for being unemployed or not seeking employment?

	Associates n=0	Undergraduate n=0	Masters n=1
Unable to find any employment	<b>0.0%</b> (n=0)	<b>0.0%</b> (n=0)	<b>100.0%</b> (n=1)





Core 16: Have you received any offers for employment that you did not accept?

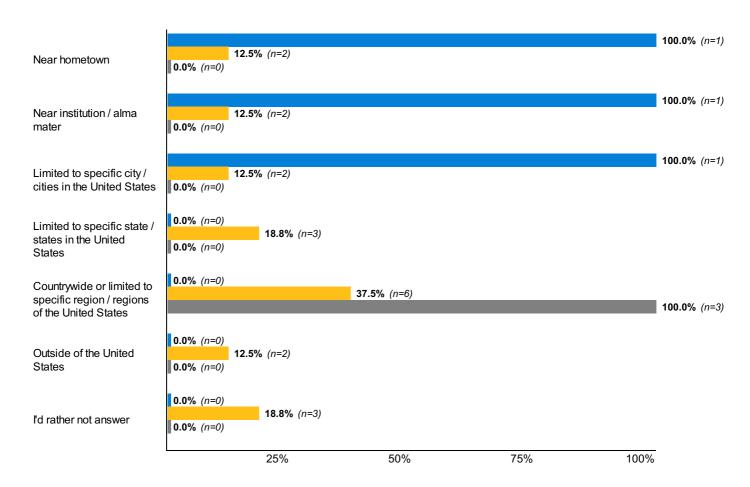
	Associates n=0	Undergraduate n=0	Masters n=1
No	<b>0.0%</b> (n=0)	<b>0.0%</b> (n=0)	<b>100.0%</b> (n=1)





**Core 18:** Where geographically did you look when searching for your post-graduation occupation? (Select all that apply)









#### **Additional Education Enrollment**

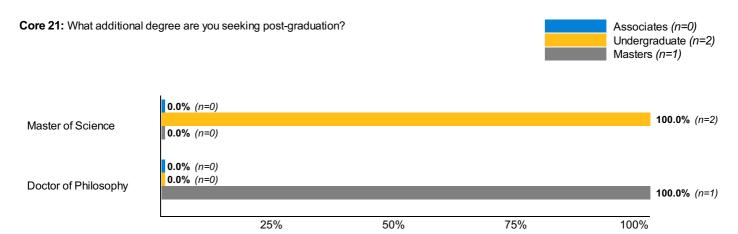
**Core 20:** Please answer each of the items below concerning the additional education you are pursuing.

	Associates n=0	Undergraduate n=2	<b>Masters</b> n=1
Engineering technologies and engineering-related fields	<b>0.0%</b> (n=0)	<b>50.0%</b> (n=1)	<b>0.0%</b> (n=0)
Other	<b>0.0%</b> (n=0)	<b>50.0%</b> (n=1)	<b>0.0%</b> (n=0)
Engineering	<b>0.0%</b> (n=0)	<b>0.0%</b> (n=0)	<b>100.0%</b> (n=1)





#### **Additional Education Enrollment**



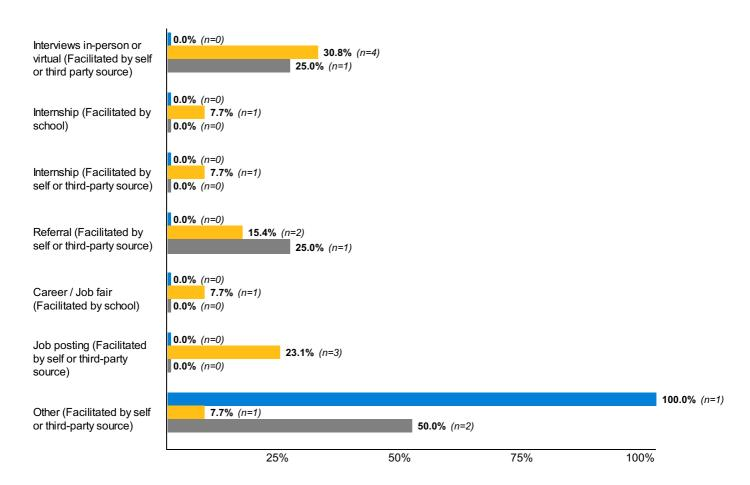
### The **Outcomes** Survey....



#### Engagement

**Engagement 47:** Please indicate the primary job search activity that led to the job you accepted or hold. (Select one)





### The **Outcomes** Survey...



### **Engagement**

**Engagement 48:** How helpful did you find each of these resources when searching for an occupation?

	Associates n=0	Undergraduate n=16	Masters n=5
Career Center Staff = Very Helpful	<b>0.0%</b> (n=0)	<b>12.5%</b> (n=2)	<b>20.0%</b> (n=1)
Career Center Staff = Helpful	<b>0.0%</b> (n=0)	<b>0.0%</b> (n=0)	<b>0.0%</b> (n=0)
Career Center Staff = Neither Helpful nor Unhelpful	<b>0.0%</b> (n=0)	<b>0.0%</b> (n=0)	<b>20.0%</b> (n=1)
Career Center Staff = Unhelpful	<b>0.0%</b> (n=0)	<b>0.0%</b> (n=0)	<b>0.0%</b> (n=0)
Career Center Staff = Very Unhelpful	<b>0.0%</b> (n=0)	<b>18.8%</b> (n=3)	<b>0.0%</b> (n=0)
Career Center Staff = I have never used this resource	<b>0.0%</b> (n=0)	68.8% (n=11)	<b>60.0%</b> (n=3)
Career Center Services = Very Helpful	<b>0.0%</b> (n=0)	<b>6.3%</b> (n=1)	<b>0.0%</b> (n=0)
Career Center Services = Helpful	<b>0.0%</b> (n=0)	<b>12.5%</b> ( <i>n</i> =2)	<b>20.0%</b> (n=1)
Career Center Services = Neither Helpful nor Unhelpful	<b>0.0%</b> (n=0)	<b>0.0%</b> (n=0)	<b>0.0%</b> (n=0)
Career Center Services = Unhelpful	<b>0.0%</b> (n=0)	<b>0.0%</b> (n=0)	<b>0.0%</b> (n=0)
Career Center Services = Very Unhelpful	<b>0.0%</b> (n=0)	<b>18.8%</b> (n=3)	<b>0.0%</b> (n=0)
Career Center Services = I have never used this resource	<b>0.0%</b> (n=0)	<b>62.5%</b> (n=10)	<b>80.0%</b> (n=4)
Departmental Faculty / Staff / Services = Very Helpful	<b>0.0%</b> (n=0)	<b>25.0%</b> (n=4)	<b>20.0%</b> (n=1)
Departmental Faculty / Staff / Services = Helpful	<b>0.0%</b> (n=0)	<b>25.0%</b> (n=4)	<b>20.0%</b> (n=1)
Departmental Faculty / Staff / Services = Neither Helpful nor Unhelpful	<b>0.0%</b> (n=0)	<b>0.0%</b> (n=0)	<b>0.0%</b> (n=0)
Departmental Faculty / Staff / Services = Unhelpful	<b>0.0%</b> (n=0)	<b>0.0%</b> (n=0)	<b>0.0%</b> (n=0)
Departmental Faculty / Staff / Services = Very Unhelpful	<b>0.0%</b> (n=0)	<b>25.0%</b> (n=4)	<b>0.0%</b> (n=0)
Departmental Faculty / Staff / Services = I have never used this resource	<b>0.0%</b> (n=0)	<b>25.0%</b> (n=4)	<b>60.0%</b> (n=3)
Other Faculty / Staff / Services = Very Helpful	<b>0.0%</b> (n=0)	<b>18.8%</b> (n=3)	<b>0.0%</b> (n=0)
Other Faculty / Staff / Services = Helpful	<b>0.0%</b> (n=0)	<b>25.0%</b> (n=4)	<b>0.0%</b> (n=0)

Other Faculty / Staff / Services = Neither Helpful nor Unhelpful	<b>0.0%</b> (n=0)	<b>0.0%</b> (n=0)	<b>20.0%</b> (n=1)
Other Faculty / Staff / Services = Unhelpful	<b>0.0%</b> (n=0)	<b>0.0%</b> (n=0)	<b>0.0%</b> (n=0)
Other Faculty / Staff / Services = Very Unhelpful	<b>0.0%</b> (n=0)	<b>18.8%</b> (n=3)	<b>0.0%</b> (n=0)
Other Faculty / Staff / Services = I have never used this resource	<b>0.0%</b> (n=0)	<b>37.5%</b> (n=6)	<b>80.0%</b> (n=4)
Academic Advising Staff / Services = Very Helpful	<b>0.0%</b> (n=0)	<b>12.5%</b> (n=2)	<b>20.0%</b> (n=1)
Academic Advising Staff / Services = Helpful	<b>0.0%</b> (n=0)	<b>31.3%</b> (n=5)	<b>0.0%</b> (n=0)
Academic Advising Staff / Services = Neither Helpful nor Unhelpful	<b>0.0%</b> (n=0)	<b>0.0%</b> (n=0)	<b>20.0%</b> (n=1)
Academic Advising Staff / Services = Unhelpful	<b>0.0%</b> (n=0)	<b>0.0%</b> (n=0)	<b>0.0%</b> (n=0)
Academic Advising Staff / Services = Very Unhelpful	<b>0.0%</b> (n=0)	<b>18.8%</b> (n=3)	<b>0.0%</b> (n=0)
Academic Advising Staff / Services = I have never used this resource	<b>0.0%</b> (n=0)	<b>37.5%</b> (n=6)	<b>40.0%</b> (n=2)
Alumni = Very Helpful	<b>0.0%</b> (n=0)	<b>12.5%</b> (n=2)	<b>0.0%</b> (n=0)
Alumni = Helpful	<b>0.0%</b> (n=0)	<b>6.3%</b> (n=1)	<b>0.0%</b> (n=0)
Alumni = Neither Helpful nor Unhelpful	<b>0.0%</b> (n=0)	6.3% (n=1)	<b>20.0%</b> (n=1)
Alumni = Unhelpful	<b>0.0%</b> (n=0)	6.3% (n=1)	<b>0.0%</b> (n=0)
Alumni = Very Unhelpful	<b>0.0%</b> (n=0)	<b>12.5%</b> (n=2)	<b>0.0%</b> (n=0)
Alumni = I have never used this resource	<b>0.0%</b> (n=0)	<b>56.3%</b> (n=9)	<b>80.0%</b> (n=4)
Family Members = Very Helpful	<b>0.0%</b> (n=0)	<b>18.8%</b> (n=3)	<b>20.0%</b> (n=1)
Family Members = Helpful	<b>0.0%</b> (n=0)	<b>18.8%</b> (n=3)	<b>40.0%</b> (n=2)
Family Members = Neither Helpful nor Unhelpful	<b>0.0%</b> (n=0)	<b>18.8%</b> (n=3)	<b>20.0%</b> (n=1)
Family Members = Unhelpful	<b>0.0%</b> (n=0)	<b>6.3%</b> (n=1)	<b>0.0%</b> (n=0)
Family Members = Very Unhelpful	<b>0.0%</b> (n=0)	<b>6.3%</b> (n=1)	<b>0.0%</b> (n=0)
Family Members = I have never used this resource	<b>0.0%</b> (n=0)	<b>31.3%</b> (n=5)	<b>20.0%</b> (n=1)
Bosses / Co-workers / Supervisors = Very Helpful	<b>0.0%</b> (n=0)	<b>12.5%</b> (n=2)	<b>0.0%</b> (n=0)
Bosses / Co-workers / Supervisors = Helpful	<b>0.0%</b> (n=0)	<b>31.3%</b> ( <i>n</i> =5)	<b>20.0%</b> (n=1)
Bosses / Co-workers / Supervisors = Neither Helpful nor Unhelpful	<b>0.0%</b> (n=0)	6.3% (n=1)	<b>40.0%</b> (n=2)
Bosses / Co-workers / Supervisors = Unhelpful	<b>0.0%</b> (n=0)	6.3% (n=1)	<b>0.0%</b> (n=0)
Bosses / Co-workers / Supervisors = Very Unhelpful	<b>0.0%</b> (n=0)	<b>12.5%</b> (n=2)	<b>0.0%</b> (n=0)
Bosses / Co-workers / Supervisors = I have never used this resource	<b>0.0%</b> (n=0)	<b>31.3%</b> (n=5)	<b>40.0%</b> (n=2)

Professional Contacts / Organizations = Very Helpful	<b>0.0%</b> (n=0)	<b>18.8%</b> (n=3)	<b>0.0%</b> (n=0)
Professional Contacts / Organizations = Helpful	<b>0.0%</b> (n=0)	<b>18.8%</b> (n=3)	<b>40.0%</b> (n=2)
Professional Contacts / Organizations = Neither Helpful nor Unhelpful	<b>0.0%</b> (n=0)	6.3% (n=1)	<b>40.0%</b> (n=2)
Professional Contacts / Organizations = Unhelpful	<b>0.0%</b> (n=0)	6.3% (n=1)	<b>0.0%</b> (n=0)
Professional Contacts / Organizations = Very Unhelpful	<b>0.0%</b> (n=0)	<b>12.5%</b> (n=2)	<b>0.0%</b> (n=0)
Professional Contacts / Organizations = I have never used this resource	<b>0.0%</b> (n=0)	37.5% (n=6)	<b>20.0</b> % (n=1)
Peers = Very Helpful	<b>0.0%</b> (n=0)	6.3% (n=1)	<b>0.0%</b> (n=0)
Peers = Helpful	<b>0.0%</b> (n=0)	<b>31.3%</b> ( <i>n</i> =5)	<b>20.0</b> % (n=1)
Peers = Neither Helpful nor Unhelpful	<b>0.0%</b> (n=0)	<b>12.5%</b> (n=2)	<b>60.0%</b> (n=3)
Peers = Unhelpful	<b>0.0%</b> (n=0)	6.3% (n=1)	<b>0.0%</b> (n=0)
Peers = Very Unhelpful	<b>0.0%</b> (n=0)	6.3% (n=1)	<b>0.0%</b> (n=0)
Peers = I have never used this resource	<b>0.0%</b> (n=0)	<b>37.5%</b> (n=6)	<b>20.0</b> % (n=1)

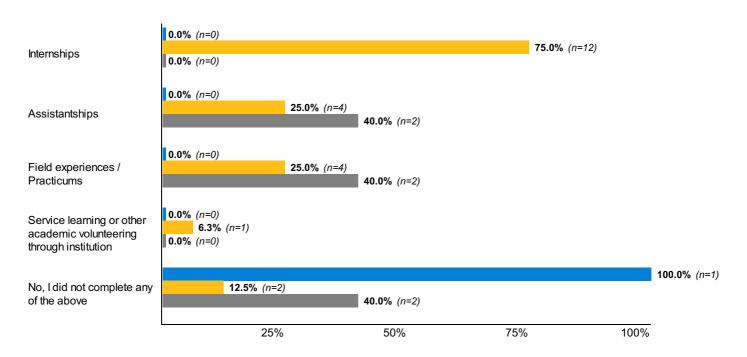




#### Engagement

**Experiential 49:** Did you complete any of the following while working on your degree? (Select all that apply)









Experiential 51: How many internships did you complete?

	Associates n=0	Undergraduate n=12	<b>Masters</b> n=0
1	<b>0.0%</b> (n=0)	33.3% (n=4)	<b>0.0%</b> (n=0)
2	<b>0.0%</b> (n=0)	<b>33.3%</b> (n=4)	<b>0.0%</b> (n=0)
3	<b>0.0%</b> (n=0)	<b>16.7%</b> ( <i>n</i> =2)	<b>0.0%</b> (n=0)
4	<b>0.0%</b> (n=0)	8.3% (n=1)	<b>0.0%</b> (n=0)
5	<b>0.0%</b> (n=0)	<b>0.0%</b> (n=0)	<b>0.0%</b> (n=0)
More than 5	<b>0.0%</b> (n=0)	8.3% (n=1)	<b>0.0%</b> (n=0)



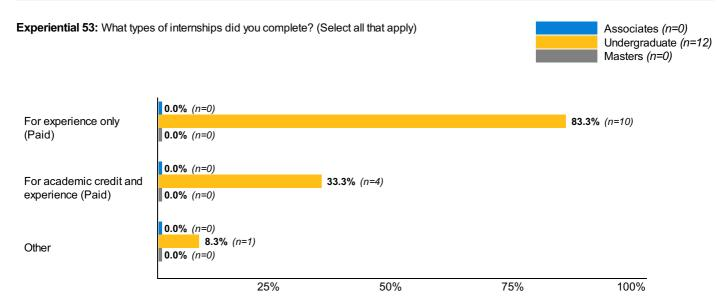


Experiential 52: Please indicate if these experiences were full or part-time. (Select all that apply)

	<b>Associates</b> n=0	Undergraduate n=12	<b>Masters</b> n=0
Full-time	<b>0.0%</b> (n=0)	<b>91.7%</b> (n=11)	<b>0.0%</b> (n=0)
Part-time	<b>0.0%</b> (n=0)	<b>25.0%</b> (n=3)	<b>0.0%</b> (n=0)

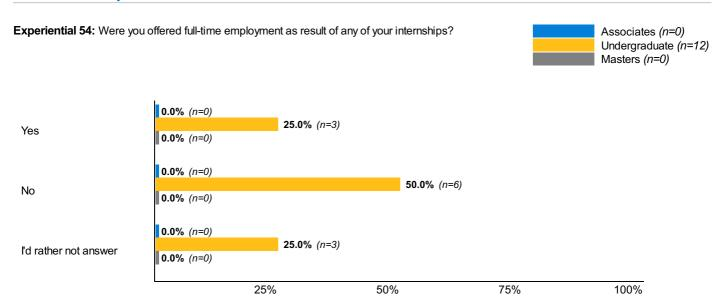










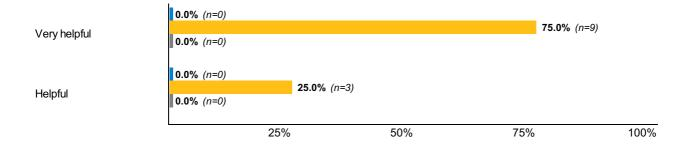






**Experiential 55:** Overall, how helpful were your internships in preparing you for the workplace/your career?



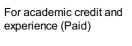




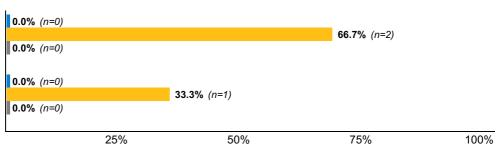


Experiential 57: What type of internship was this?





For experience only (Paid)







**Experiential 65:** How many service learning or other academic volunteer experiences did you complete?

	<b>Associates</b> n=0	Undergraduate n=1	<b>Masters</b> n=0
1	<b>0.0%</b> (n=0)	<b>100.0%</b> (n=1)	<b>0.0%</b> (n=0)
2	<b>0.0%</b> (n=0)	<b>0.0%</b> (n=0)	<b>0.0%</b> (n=0)
3	<b>0.0%</b> (n=0)	<b>0.0%</b> (n=0)	<b>0.0%</b> (n=0)
4	<b>0.0%</b> (n=0)	<b>0.0%</b> (n=0)	<b>0.0%</b> (n=0)
5	<b>0.0%</b> (n=0)	<b>0.0%</b> (n=0)	<b>0.0%</b> (n=0)
More than 5	<b>0.0%</b> (n=0)	<b>0.0%</b> (n=0)	<b>0.0%</b> (n=0)

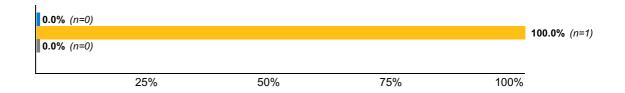




**Experiential 67:** What types of service learning or other academic volunteer experiences did you complete? (Select all that apply)



In conjunction with institution, but independent of coursework



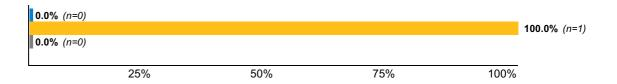




**Experiential 68:** Were you offered full-time employment as result of any of your service learning or other academic volunteer experiences?





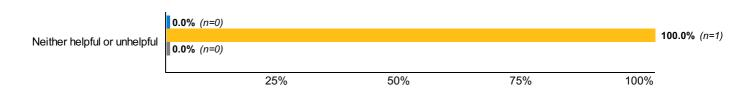






**Experiential 69:** How helpful were your service learning or other academic volunteer experiences in preparing you for the workplace/your career?









Experiential 72: How many assistantships did you complete?

	<b>Associates</b> n=0	Undergraduate n=4	<b>Masters</b> n=2
1	<b>0.0%</b> (n=0)	<b>75.0%</b> (n=3)	<b>100.0%</b> (n=2)
2	<b>0.0%</b> (n=0)	<b>0.0%</b> (n=0)	<b>0.0%</b> (n=0)
3	<b>0.0%</b> (n=0)	<b>25.0%</b> (n=1)	<b>0.0%</b> (n=0)
4	<b>0.0%</b> (n=0)	<b>0.0%</b> (n=0)	<b>0.0%</b> (n=0)
5	<b>0.0%</b> (n=0)	<b>0.0%</b> (n=0)	<b>0.0%</b> (n=0)
More than 5	<b>0.0%</b> (n=0)	<b>0.0%</b> (n=0)	<b>0.0%</b> (n=0)



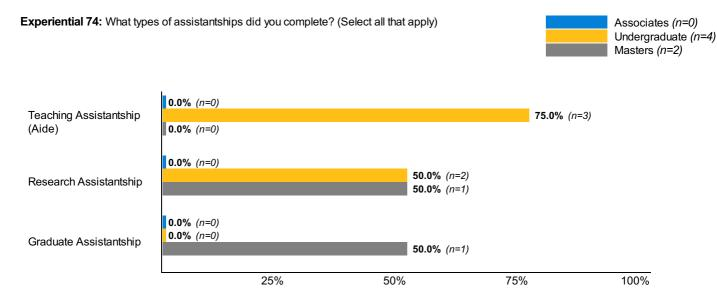


Experiential 73: Please indicate if these experiences were full or part-time. (Select all that apply)

	<b>Associates</b> n=0	Undergraduate n=4	Masters n=2
Part-time	<b>0.0%</b> (n=0)	<b>50.0%</b> (n=2)	<b>50.0%</b> (n=1)
Full-time	<b>0.0%</b> (n=0)	<b>50.0%</b> (n=2)	<b>50.0%</b> (n=1)





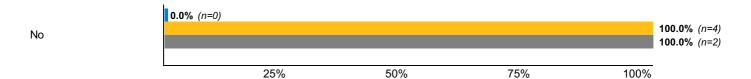






Experiential 75: Were you offered full-time employment as result of any of your assistantships?



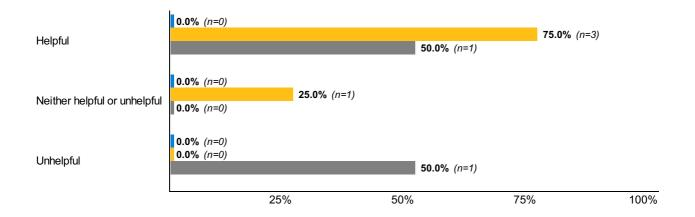






**Experiential 76:** How helpful were your assistantship(s) in preparing you for the workplace/your career?









### Field Experience / Practicum

Experiential 79: How many field experiences or practicums did you complete?

	Associates n=0	Undergraduate n=3	<b>Masters</b> n=1
1	<b>0.0%</b> (n=0)	<b>0.0%</b> (n=0)	<b>0.0%</b> (n=0)
2	<b>0.0%</b> (n=0)	<b>100.0%</b> (n=3)	<b>100.0%</b> (n=1)
3	<b>0.0%</b> (n=0)	<b>0.0%</b> (n=0)	<b>0.0%</b> (n=0)
4	<b>0.0%</b> (n=0)	<b>0.0%</b> (n=0)	<b>0.0%</b> (n=0)
5	<b>0.0%</b> (n=0)	<b>0.0%</b> (n=0)	<b>0.0%</b> (n=0)
More than 5	<b>0.0%</b> (n=0)	<b>0.0%</b> (n=0)	<b>0.0%</b> (n=0)





Experiential 80: Please indicate if these experiences were full or part-time. (Select all that apply)

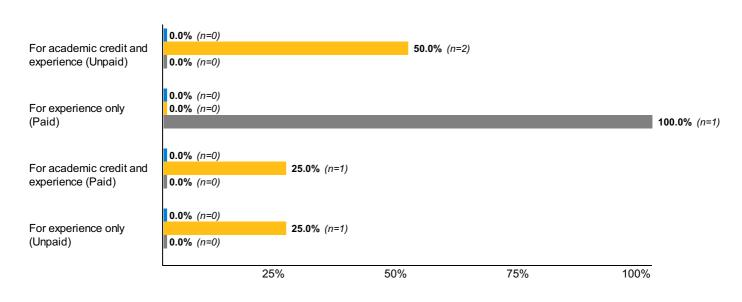
	Associates n=0	Undergraduate n=4	Masters n=1
Part-time	<b>0.0%</b> (n=0)	<b>50.0%</b> (n=2)	<b>100.0%</b> (n=1)
Full-time	<b>0.0%</b> (n=0)	<b>50.0%</b> (n=2)	<b>0.0%</b> (n=0)





**Experiential 81:** What types of field experiences or practicums did you complete? (Select all that apply)







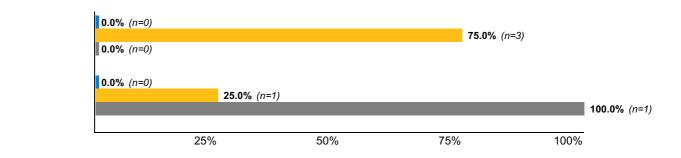


No

Yes

**Experiential 82:** Were you offered full-time employment as result of any of your field experiences or practicums?



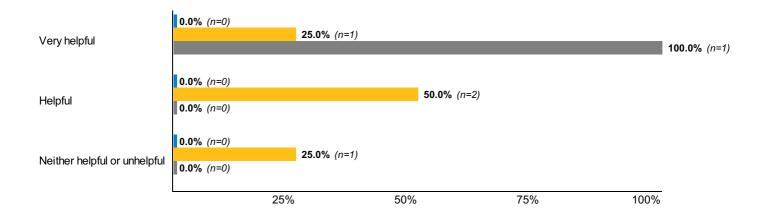






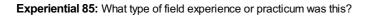
**Experiential 83:** How helpful were your field experiences or practicums in preparing you for the workplace/your career?



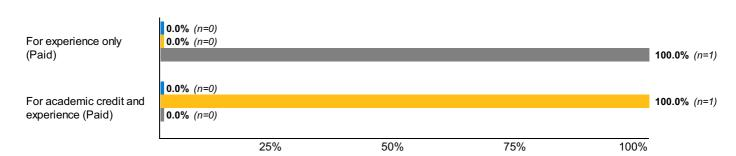










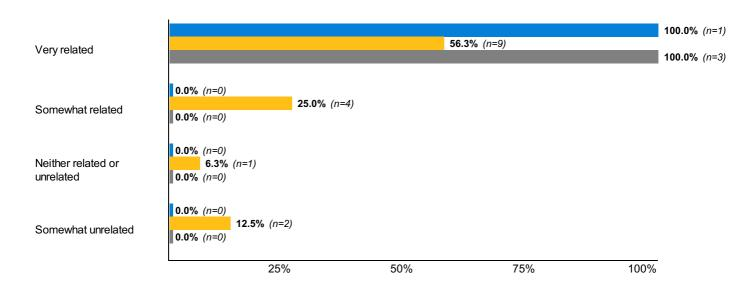






**Satisfaction 105:** How related is your primary post-graduation occupation to your program/area of study?



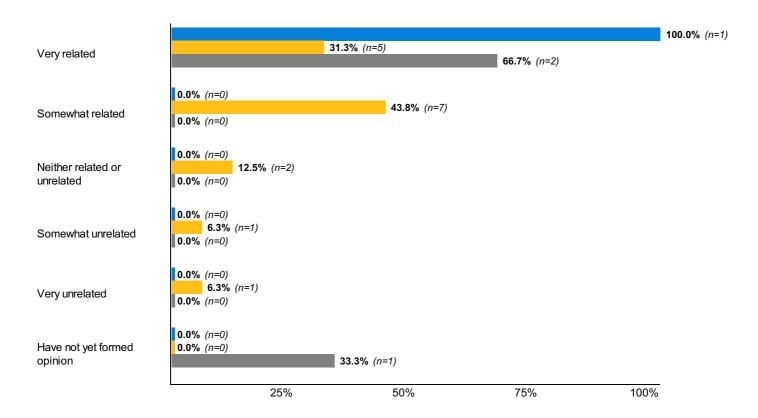






Satisfaction 106: How related is your primary post-graduation occupation to your career goals?



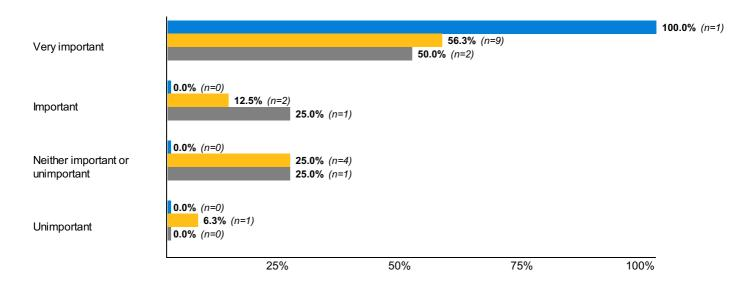






**Satisfaction 107:** How important to you is it that your primary post-graduation occupation or career is related to your program/area of study?



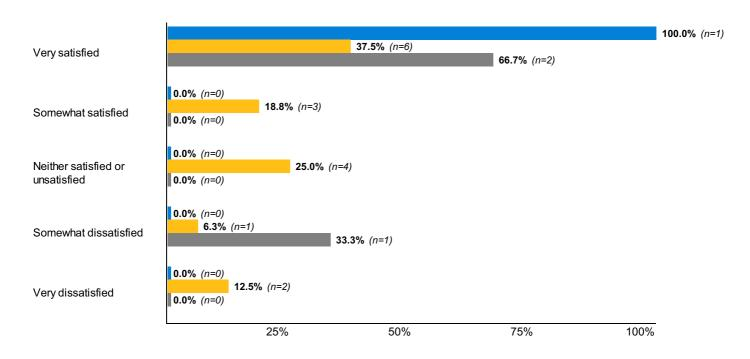






Satisfaction 108: How satisfied are you with your primary post-graduation occupation?









## **Motivation**

**Motivation 109:** Which of these best describes your situation before beginning the degree you recently completed? (Select all that apply)

	Associates n=1	Undergraduate n=15	<b>Masters</b> n=4
Working full-time	<b>100.0%</b> (n=1)	<b>33.3%</b> (n=5)	<b>100.0%</b> (n=4)
Recently completed high school or GED	<b>100.0%</b> (n=1)	<b>46.7%</b> (n=7)	<b>0.0%</b> (n=0)
Recently completed post-secondary education	<b>0.0%</b> (n=0)	<b>20.0%</b> (n=3)	<b>0.0%</b> (n=0)
Caring for children or other family	<b>0.0%</b> (n=0)	<b>0.0%</b> (n=0)	<b>50.0%</b> (n=2)
Other	<b>100.0%</b> (n=1)	6.7% (n=1)	<b>0.0%</b> (n=0)
Working part-time	<b>100.0%</b> (n=1)	6.7% (n=1)	<b>0.0%</b> (n=0)
Unemployed and not seeking employment	<b>0.0%</b> (n=0)	6.7% (n=1)	<b>0.0%</b> (n=0)
Engaged in military service	<b>100.0%</b> (n=1)	<b>0.0%</b> (n=0)	<b>0.0%</b> (n=0)





## **Motivation**

**Motivation 110:** What was your primary motivation when beginning the degree you recently completed?

	Associates n=1	Undergraduate n=15	<b>Masters</b> n=4
Employment opportunities	<b>100.0%</b> (n=1)	<b>60.0%</b> (n=9)	<b>25.0%</b> (n=1)
Personal enrichment	<b>0.0%</b> (n=0)	<b>13.3%</b> (n=2)	<b>25.0%</b> (n=1)
Job satisfaction	<b>0.0%</b> (n=0)	6.7% (n=1)	<b>25.0%</b> (n=1)
Professional prestige	<b>0.0%</b> (n=0)	6.7% (n=1)	<b>25.0%</b> (n=1)
Income potential	<b>0.0%</b> (n=0)	6.7% (n=1)	<b>0.0%</b> (n=0)
Impact on society	<b>0.0%</b> (n=0)	6.7% (n=1)	<b>0.0%</b> (n=0)





## **Motivation**

**Motivation 111:** What was your primary motivation when finishing the degree you recently completed?

	Associates n=1	Undergraduate n=15	<b>Masters</b> n=4
Employment opportunities	<b>100.0%</b> (n=1)	<b>46.7%</b> (n=7)	<b>50.0%</b> (n=2)
Personal enrichment	<b>0.0%</b> (n=0)	<b>6.7%</b> (n=1)	<b>50.0%</b> (n=2)
Job satisfaction	<b>0.0%</b> (n=0)	<b>20.0%</b> (n=3)	<b>0.0%</b> (n=0)
Impact on society	<b>0.0%</b> (n=0)	<b>13.3%</b> (n=2)	<b>0.0%</b> (n=0)
Income potential	<b>0.0%</b> (n=0)	<b>13.3%</b> (n=2)	<b>0.0%</b> (n=0)

# The **Outcomes** Survey...



## **Motivation**

**Motivation 112:** How helpful was your degree in allowing you to affect each of the following outcomes? Please rate each option from "Very Unhelpful" to "Very Helpful."

	Associates n=1	Undergraduate n=15	Masters n=4
Employment opportunities = Very Helpful	<b>100.0%</b> (n=1)	<b>46.7%</b> (n=7)	<b>50.0%</b> (n=2)
Employment opportunities = Helpful	<b>0.0%</b> (n=0)	<b>13.3%</b> (n=2)	<b>25.0%</b> (n=1)
Employment opportunities = Neither Helpful nor Unhelpful	<b>0.0%</b> (n=0)	<b>6.7%</b> (n=1)	<b>25.0%</b> (n=1)
Employment opportunities = Unhelpful	<b>0.0%</b> (n=0)	<b>13.3%</b> (n=2)	<b>0.0%</b> (n=0)
Employment opportunities = Very Unhelpful	<b>0.0%</b> (n=0)	<b>6.7%</b> (n=1)	<b>0.0%</b> (n=0)
Employment opportunities = Have not yet formed opinion	<b>0.0%</b> (n=0)	<b>13.3%</b> (n=2)	<b>0.0%</b> (n=0)
Impact on society = Very Helpful	<b>0.0%</b> (n=0)	<b>0.0%</b> (n=0)	<b>0.0%</b> (n=0)
Impact on society = Helpful	<b>0.0%</b> (n=0)	<b>46.7%</b> (n=7)	<b>50.0%</b> (n=2)
Impact on society = Neither Helpful nor Unhelpful	<b>100.0%</b> (n=1)	<b>26.7%</b> (n=4)	<b>25.0%</b> (n=1)
Impact on society = Unhelpful	<b>0.0%</b> (n=0)	<b>0.0%</b> (n=0)	<b>0.0%</b> (n=0)
Impact on society = Very Unhelpful	<b>0.0%</b> (n=0)	<b>6.7%</b> (n=1)	<b>0.0%</b> (n=0)
Impact on society = Have not yet formed opinion	<b>0.0%</b> (n=0)	<b>20.0%</b> (n=3)	<b>25.0%</b> (n=1)
Income potential = Very Helpful	<b>100.0%</b> (n=1)	<b>40.0%</b> (n=6)	<b>25.0%</b> (n=1)
Income potential = Helpful	<b>0.0%</b> (n=0)	<b>13.3%</b> (n=2)	<b>50.0%</b> (n=2)
Income potential = Neither Helpful nor Unhelpful	<b>0.0%</b> (n=0)	<b>13.3%</b> (n=2)	<b>0.0%</b> (n=0)
Income potential = Unhelpful	<b>0.0%</b> (n=0)	<b>6.7%</b> (n=1)	<b>0.0%</b> (n=0)
Income potential = Very Unhelpful	<b>0.0%</b> (n=0)	<b>6.7%</b> (n=1)	<b>0.0%</b> (n=0)
Income potential = Have not yet formed opinion	<b>0.0%</b> (n=0)	<b>20.0%</b> (n=3)	<b>25.0%</b> (n=1)
Job satisfaction = Very Helpful	<b>100.0%</b> (n=1)	<b>13.3%</b> (n=2)	<b>75.0%</b> (n=3)
Job satisfaction = Helpful	<b>0.0%</b> (n=0)	<b>33.3%</b> (n=5)	<b>0.0%</b> (n=0)

Job satisfaction = Neither Helpful nor Unhelpful	<b>0.0%</b> (n=0)	<b>20.0%</b> (n=3)	<b>0.0%</b> (n=0)
Job satisfaction = Unhelpful	<b>0.0%</b> (n=0)	<b>6.7%</b> (n=1)	<b>0.0%</b> (n=0)
Job satisfaction = Very Unhelpful	<b>0.0%</b> (n=0)	<b>6.7%</b> (n=1)	<b>0.0%</b> (n=0)
Job satisfaction = Have not yet formed opinion	<b>0.0%</b> (n=0)	<b>20.0%</b> (n=3)	<b>25.0%</b> (n=1)
Personal enrichment = Very Helpful	<b>0.0%</b> (n=0)	<b>26.7%</b> (n=4)	<b>75.0%</b> (n=3)
Personal enrichment = Helpful	<b>100.0%</b> (n=1)	<b>46.7%</b> (n=7)	<b>0.0%</b> (n=0)
Personal enrichment = Neither Helpful nor Unhelpful	<b>0.0%</b> (n=0)	<b>6.7%</b> (n=1)	<b>0.0%</b> (n=0)
Personal enrichment = Unhelpful	<b>0.0%</b> (n=0)	<b>0.0%</b> (n=0)	<b>0.0%</b> (n=0)
Personal enrichment = Very Unhelpful	<b>0.0%</b> (n=0)	<b>6.7%</b> (n=1)	<b>0.0%</b> (n=0)
Personal enrichment = Have not yet formed opinion	<b>0.0%</b> (n=0)	<b>13.3%</b> (n=2)	<b>25.0%</b> (n=1)
Professional prestige = Very Helpful	<b>100.0%</b> (n=1)	<b>0.0%</b> (n=0)	<b>25.0%</b> (n=1)
Professional prestige = Helpful	<b>0.0%</b> (n=0)	<b>53.3%</b> (n=8)	<b>25.0%</b> (n=1)
Professional prestige = Neither Helpful nor Unhelpful	<b>0.0%</b> (n=0)	<b>20.0%</b> (n=3)	<b>0.0%</b> (n=0)
Professional prestige = Unhelpful	<b>0.0%</b> (n=0)	<b>0.0%</b> (n=0)	<b>0.0%</b> (n=0)
Professional prestige = Very Unhelpful	<b>0.0%</b> (n=0)	6.7% (n=1)	<b>0.0%</b> (n=0)
Professional prestige = Have not yet formed opinion	<b>0.0%</b> (n=0)	<b>20.0%</b> (n=3)	<b>50.0%</b> (n=2)